



CNC-Machining Center

The complete package for your success!

OPTIMAT BHC SSO-BHC 6SO

OPTIMAT BHC 550 with K-Table

Variable like your requirements

With the BHC550, we offer you the possibility to assemble your own individual CNC-Machining Center package from the many already proven configurations of our OPTIMAT series.

With us as your CNC-partner, a machine concept is designed for you, which is best suited to your specific requirements. This flexible, modular concept has already proven successful in the field and is an integral feature of the BHC series of machines from WEEKE.

Proven components made by WEEKE Bohrsysteme have complemented and made the OPTIMAT series of the Homag Group successful. Different aggregates and configurations are now available, as you need them, on the new series of OPTIMAT machines. The different aggregates can be used on all machine models. Each machining head configuration (including double-sided) is compatible with each machine frame. Ride along tool changers in X- and Y direction as well as different table variatons insure a solid production machine with fast and efficient processing capabilities.

We continually develop our machines based on the daily experiences of our customers. As a result, we can offer you CNC solutions that remain flexible and open for the future

"If you want to be successful, you must accept the other's point of view and must consider the things with his eyes." (Henry Ford)

What are you waiting for? Come and be convinced.

WEEKE – your partner for the future. Member of the HOMAG-Group. Certified by DIN EN ISO 9001














OPTIMAT BHC 650 – Double-sided Capabilities

Your demands are our challenge.

You want ...

... the highest efficiency!?

Fast tool change times and the highest machining speeds guarantee this.


... the highest quality level!?

Our ISO 9001 certified production, backed by tight tolerance machining and assembly methods in our factory, guarantee the most reliable CNC machine for the long haul.

... a special machine configuration!? Custom boring? Special routing? Some combination of both? With WEEKE, you have all the entires that you need. Our

have all the options that you need. Our modular system makes












OPTIMAT BHC 550 with Matrix-Table and Basic-Table








The K-Table Free Positioning of the Vacuum Pods Tubeless and Highly Flexible

Clamping of workpieces is one of the most critical issues for the quality of CNC-machining. The combination of machine stability, quality tooling, and effective clamping guarantees a quality product coming off of the machine.


Based on these facts we developed the K-Table vacuum clamping system with free positioning vacuum pods. Our vacuum system gives you the utmost flexibility in clamping your workpiece. The K-Table solution also offers our mechanical multi clamping system. With this system it is simple to clamp unusual shaped parts or parts that would otherwise be difficult to hold down with a vacuum pod (i.e. window frames).

The following technical features illustrate the flexibility of the K-Table design:


- The side stops can be moved via hand lever - no limit in the workpiece length.
- A powerful vacuum pump, including an electronic vacuum control, insure solid clamping of the workpiece - manufacturing reliability even for porous materials and unusual shapes.
- A cross-hair laser, as well as scales and indicators on the benches and vacuum pods, are helpful for locating workpieces - operating reliability and fast part change-offers.
- Strong stops guarantee accurate positioning for all workpieces manufacturing reliability.
- Exchangeable gaskets for the vacuum pods - fast and easy to replace - low wear and spare parts costs.
- Up to 8 vacuum pods can be positioned on the workpiece console - high flexibility.
- Hold down devices and positioning stops in the front make ergonomic positioning of the workpieces possible - user-friendly.




Up iu >'va-,~




Vacuum pods length- and crosswise




Narrow vacuum pods (0°-45° indexing)



Narrow vacuum pods



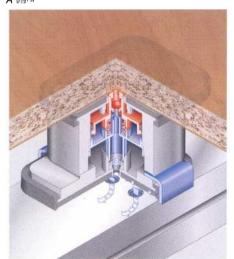





Easy exchange of the rubber pod cover



Rotating pneumatic stop for laminate or veneer overhang



Functioning principle - parallel vacuum system within the pod



Multi clamping system (i. e. for frame parts)

The Matrix-Table Part Hold-Down Technology for Nested Based Mar

NBM - Nested Based Manufacturing

What is NBM?

Processing of workpieces that are all contained within one sheet (or multiple sheets) of material.

Who needs NBM?

- The cabinet and casegood manufacturer
- Traditional furniture manufacturing
- Store fixture manufacturing
- Manufacturer of MDF Doors
- Component manufacturing

The manufacturing process:

Via NBM it is possible to process 15 panels per day. Depending on the explicit processing requirement a higher amount of panels per day can be achieved.

The panel is placed on the machining center and vacuumed down by a high volume, high-pressure vacuum system. The machining center then sizes, bores, saws and grooves the panel all from a single part program. The program is generated by software that is designed specifically for Nested Based Manufacturing applications. In 5-8 minutes the full sheet of material is complete and ready for the next step in your production process.

WEEKE Bohrsysteme offers you the complete NBM - package!



Part manufacturing with the NBM concept



Door manufacturing with the NBM concept



Single piece acrylic processing

<mark>u</mark>facturing





The Basic-Table – Reliable Part Hold-Down Technology


Our long established standard vacuum clamping system is once again optimized for your requirements.


Now with more flexible processing due to larger working fields and a second set of positioning stops

The standard vacuum pod table has been optimized as well and includes workpiece feeding rails



Front sops for





Workpiece feeding rail



Back stops (c u



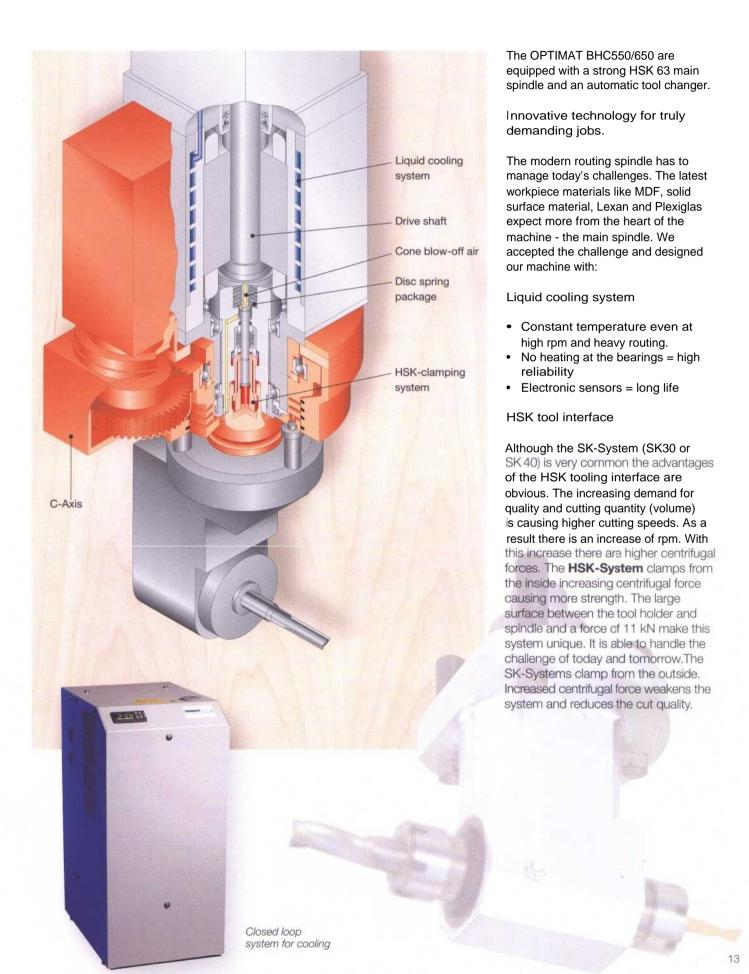
Mushroom clamps for narrow parts



Backstops for parts with laminate and veneer overhang

The Main Spindle HSK 63 – High Performing and Reliable





Our Aggregate Variety Ensure For Highest Flexibility In Your Manufacturing

Head configurations with fixed aggregates must be ordered up-front when buying the machine. You don't know what will happen in the future. WEEKE understood this problem and came up with a perfect solution: The aggregate capability gives you maximum flexibility. You don't have to look forward to the future when buying the machine. We will offer a solution which considers the demand of the future.

The C-axis

- safe and accurate fixing of the aggregates
- HSK 63-tooling interface
- three strong pins.

Advantage: -high operating quality - high long tooling life

Free programming of the aggregates (360°) - processing with every angle.

The pneumatic interface

At place where air consumption is necessary the pneumatic interface is what you need - high accuracy for floating applications and a long tool life when routing a cam box.





Combination aggregate

For boring, routing and sawing such as connections, grooves and through cuts etc. under any angle (0°-360 Max saw blade diam. 180 mm.



Routing aggregate

For boring and routing up to a depth of 40 mm under any angle (0°-360).



Cam box routing aggregate

For cam box routing, hinge slots and horizontal routing up to a depth of 125 mm (0°-360).



Routing vertical with tracer shoe

For routing in the workpiece surface, for routing of profiles or for tongue and groove connections, with C-axis controlled tracer shoe.

Chips are being removed by the integrated blow nozzle (0°-360).



Routing vertical with tracing ring

For routing in the workpiece surface, for routing of profiles or for tongue and groove connections. The complete surface of the tracing ring can lie on the workpiece.

Chips are being removed by the integrated blow nozzle (0°-360).



Routing vertical with tracing ring

For routing in the workpiece surface, for routing of profiles or for tongue and groove connections. The complete surface of the tracing ring can lie on the workpiece.

Chips are being removed by the integrated blow nozzle.





Boring/sawing inclinable

For boring and sawing up to a depth of 50 mm under any angle (0°-360°).

The inclination of the borer or the saw blade can be adjusted manually (0°-90).



Boring/routing inclinable

For boring and sawing up to a depth of 78 mm under any angle (0°-360°).

The inclination of the borer or the saw blade can be adjusted manually (0°-90).



Boring/routing inclinable

For boring and sawing up to a depth of 78 mm under any angle (0°-360°).

The inclination of the borer or the saw blade can be adjusted manually (0°-90).




Routing aggregate

2 spindles (clockwise/ anticlockwise operation). For boring and routing up to a depth of 50 mm under any angle (0°-360).



For sanding of MDF or solid wood edges. The sanding tool is continuously cleaned by a blow nozzle.



Boring aggregate

For hole row borings under any angle (0°-360°).
Possible distances 25, 30, 32 or 50 mm).



Corner notching aggregate

For sharp-edged rectangular notching up to a material thickness of 25 mm under any angle (0°-360°).

The Robust Tool Change System

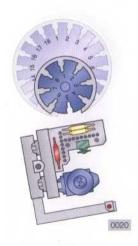
Ride along tool change system:

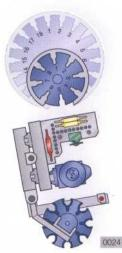
Advantage:

- NC-controlled equipping of the magazine
- easily accessible
- high safety comfort
- safety inquiry in tool changer
- fast and user-friendly
- X and Y ride along



Tool holding place in front machine a,







8- or 18-fold magazine in X-direction ride



8-fold magazine in X- and Y-direction ride along


Highlights in Hard- and Software



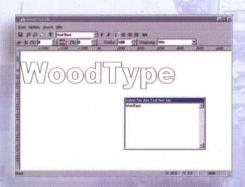
The WoodWOP and the Homatic 2000 system is developed in close cooperation with you and our specialists.

Short cycle times are in our days a must. Any profit is realized by a fast and safe programming. Easy handling and high reliability you know already from your standard machines are

Tennes In the Control of Tennes In the Control



realized by the WoodWOP surface. Parametric programming and the possibility of component technique together with your know-how will lead to a maximum of productivity.



The interface between man and machine has been realized by WEEKE with a PC-System and the Microsoft Windows® world many years ago. Easy handling of the machine in the daily business is the result of this solution you are moving in a confidential world. You know this world already from your home, it provides safety and confidence.





With WoodWOP you are going to program your success.


WOP = **W**orkshop - **O**rientated - **P**rogramming

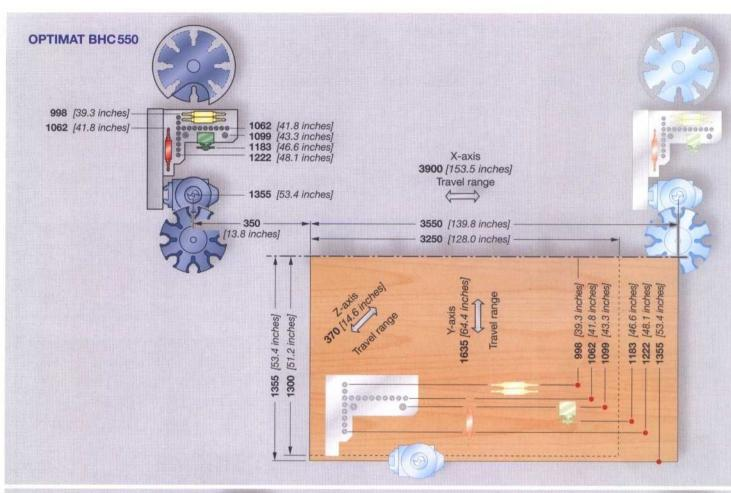
With WoodWOP you do not program the machine and its movements but the panel and its processes.

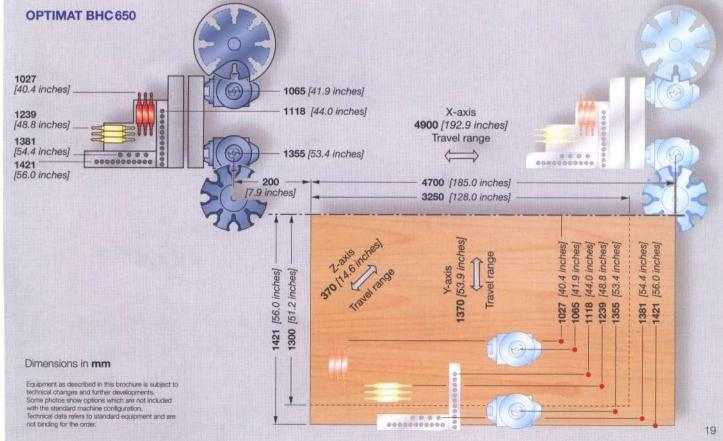
The integration of the OPTIMAT BHC550/650 machine into your existing computer network and your barcode system are only few of many options. The control is already prepared for internet - or do you still receive drawings from architects by national post?

Numerous successful projects with well known manufacturers and suppliers of branch programs do not leave any wishes open in the CAD/CAM range.

OPTIMAT BHC 550/650 The Technology In Overview









ECHNICAL DATA			BHC 550	BHC 650
Travel range of	the Z-axis	mm	370	370
Maximum work	piece thickness	mm	100	100
Driving system	of the axis		digital	digital
Positioning acci	Positioning accuracy of the axis		0.03	0.03
Rapid traverse	Rapid traverse rate X-Y-Z axes		80/60/20	80/60/20
Compressed air	Compressed air connection		R 1/2	R 1/2
Compressed air	Compressed air required		7	7
Vacuum pump	capacity	m³/h	ab 100	ab 100
Dust extraction port diameter		mm .	Ø 250	Ø 250 (1-2 x) + Ø 120 (1-2 x)
				Ø 160 (1-2 x)
Dust extraction	air speed required	m/min	min. 28	min. 28
Dust Extraction Pressure drop		Pa	min. 2000	min. 2000
Dust extraction	Dust extraction volume required		min. 4950	varies according to the configuration
Electrical power	Electrical power - total connected load		14-22	16-24
Total machine v	veight [with 3250 mm]	kg	approx. 4500	approx. 5600

Working L length:		В	
3250	approx. 6380	approx. 3900	
[127.9 inches]	[approx. 251.2 inches]	[approx. 153.5 inches]	
4250	approx. 7380	approx. 3900	
[167.3 inches]	[approx. 290.5 inches]	[approx. 153.5 inches]	
5250	approx. 8380	approx. 3900	
[206.7 inches]	[approx. 329.9 inches]	[approx. 153.5 inches]	

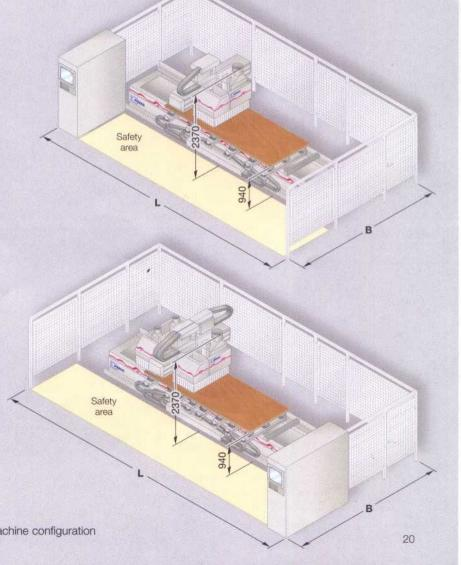
Option: Electrical control cabinet on right side

OPTIMAT BHC650

Working length:	L	В	
3250	approx. 8380	approx. 4400	
[127.9 inches]	[approx. 251.2 inches]	[approx. 173.2 inches]	
4250	approx. 9380	approx. 4400	
[167,3 inches]	[approx, 369.3 inches]	[approx. 173.2 inches]	
5250	approx. 10380	approx. 4400	
[206.7 inches]	[approx. 408.7 inches]	[approx. 173.2 inches]	

Option: Switch cabinet on left side

Dimensions in **mm**Installation dimensions refer to the standard machine configuration

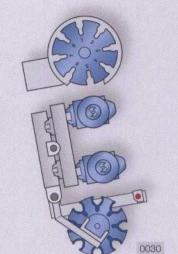


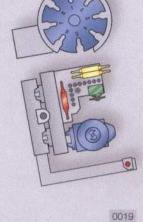


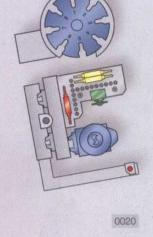
OPTIMAT BHC 550

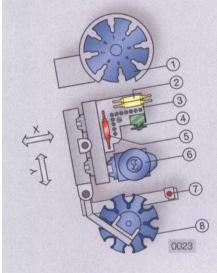
Configuration Options

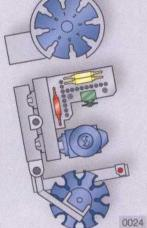
- 1 8-position tool change magazine ride along X-axis
- ② horizontal boring spindles (individually selectable) in X-axis
- 3 vertical boring spindles (individually selectable)
- grooving saw aggregate horizontal boring spindles (individually selectable) in Y-axis
- 6 liquid cooled router spindle
- 7 crosshair laser
- 8 8-position tool change magazine ride along in both the X-and Y-axes

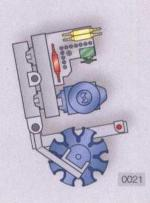


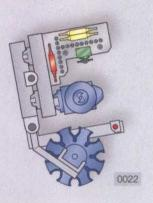






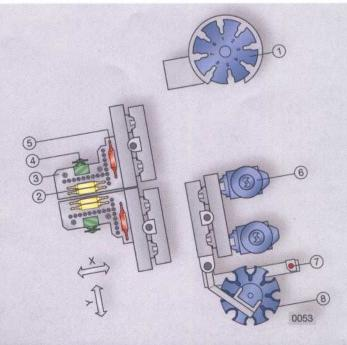






OPTIMAT BHC650

Configuration Options 21








































































Your contact person:



WEEKE Bohrsysteme GmbH Benzstraße 10-16

33442 HERZEBROCK-Clarholz **GERMANY** Phone +49-52 45-4 45-0

Fax +49-52 45-4 45-139